Ready





SICE BS

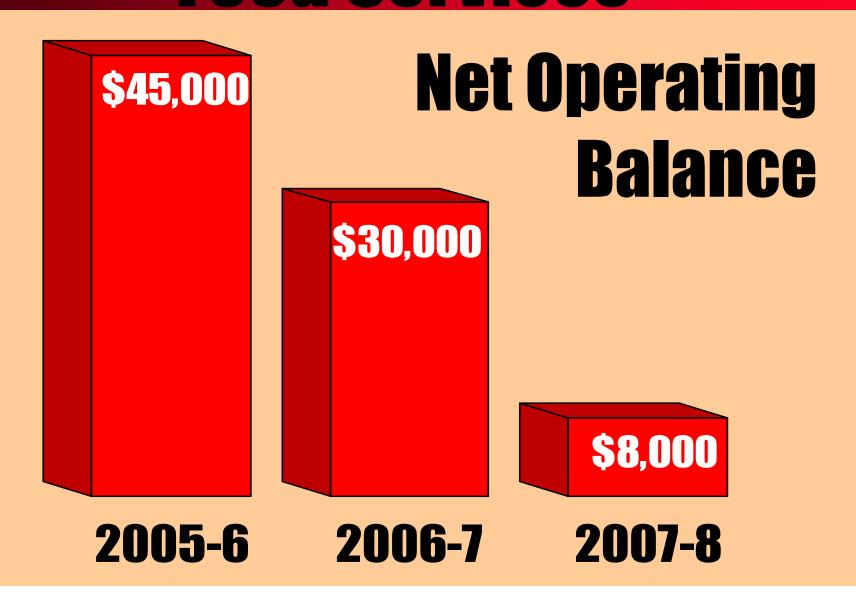








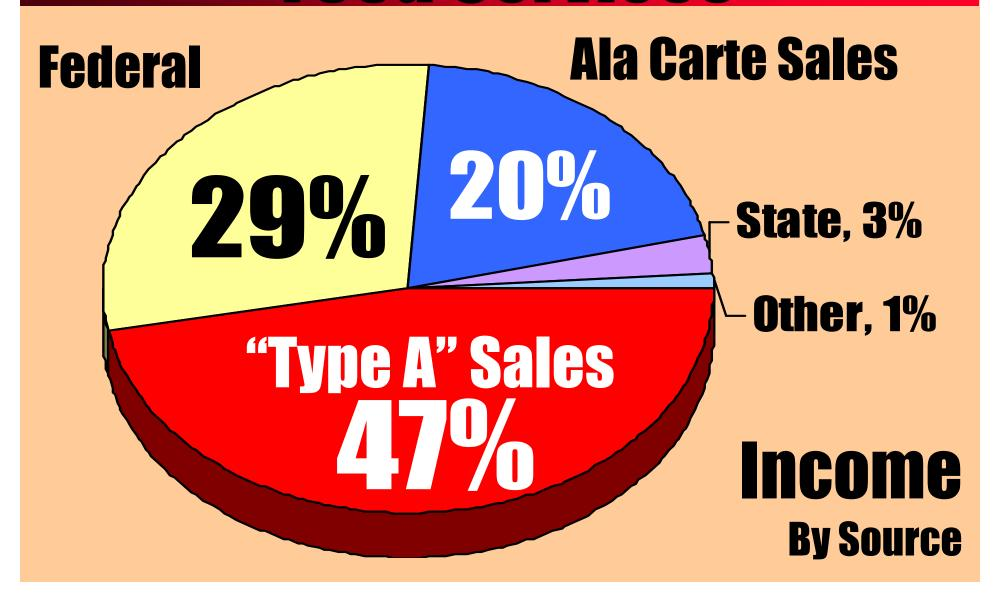
SICE BS

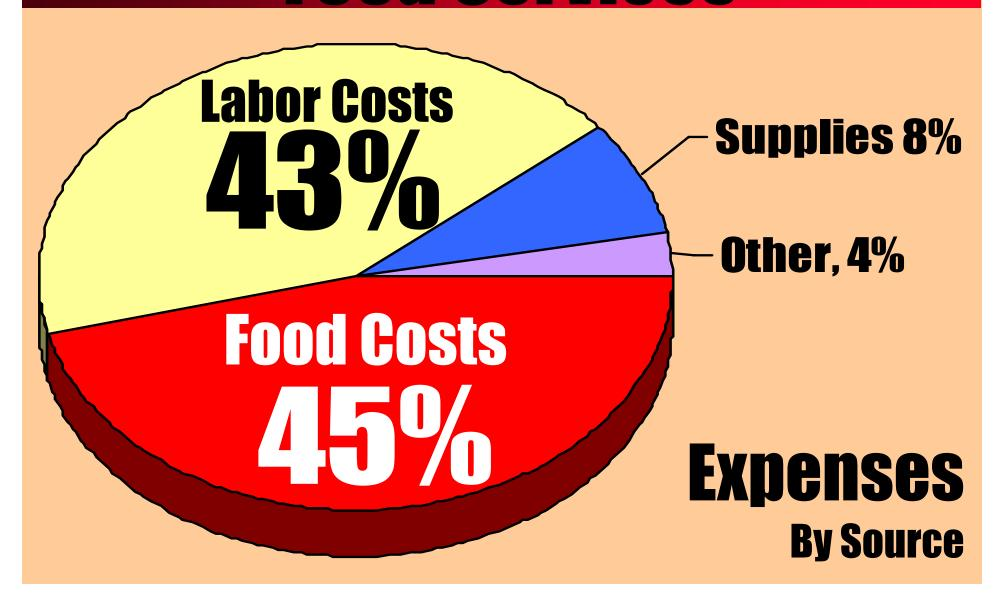


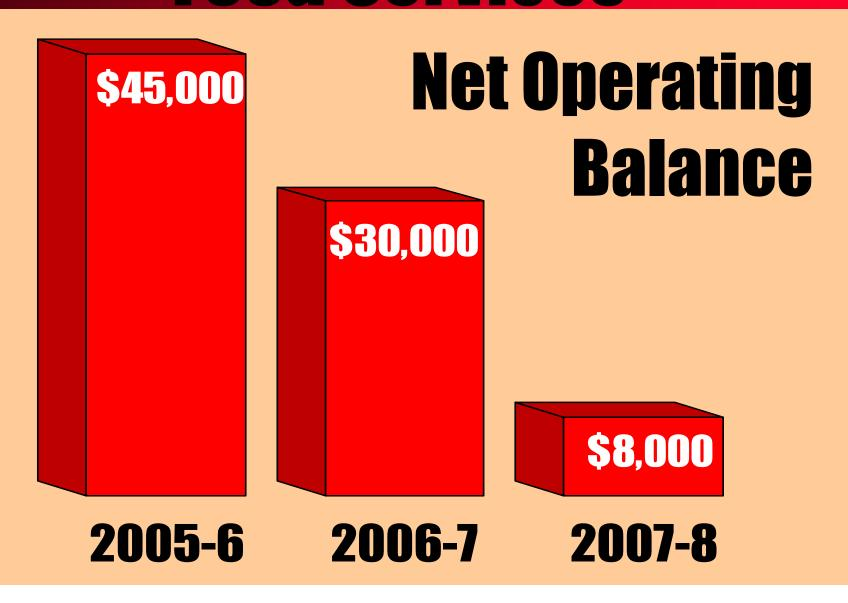
Income In millions



2005-6 2006-7 2007-8







Average Full Cost to Produce a Meal 2005-2006 **S2.79**



Average Full Cost to Produce a Meal 2007-2008 53.02







Student Price for Paid Meal, 2007-2008

\$2.00 \$2.50



52.50 53.00



Full Cost to Serve: \$3.02

Free: \$2.74



Paid, Elementary: 52.50

Paid, Secondary: 53.00



TRIPLE COST WHAMMY

- Cost of Good Nutrition
- Transportation Costs
- General Food Costs

TRIPLE COST WHAMMY

- Cost of Good Nutrition
- Energy Costs
- General Food Costs







COST OF GOOD NUTRITION



5.26

\$.13

COST OF GOOD NUTRITION

TRIPLE COST WHAMMY

- Cost of Good Nutrition
- Energy Costs
- General Food Costs



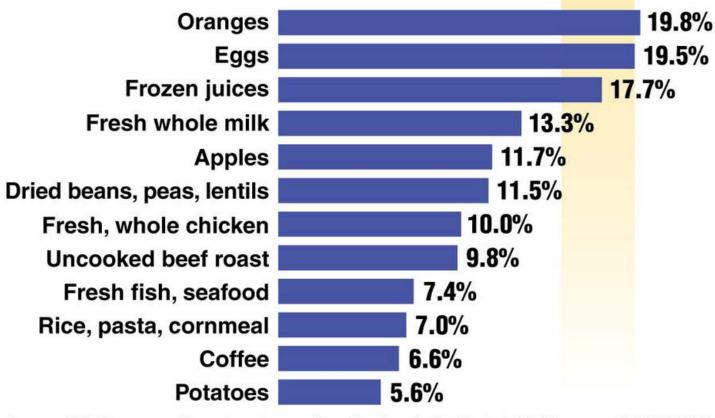
TRIPLE COST WHAMMY

- Cost of Good Nutrition
- Transportation Costs
- General Food Costs



Food prices on the rise

Percent change in prices for some common food items, June 2006 to June 2007:



Source: U.S. Commerce Department

Graphic: Angela Smith, Judy Treible

© 2007 MCT

452%




USCHIEFUILGUSISES



456%

USDA Commodity Prices

+124%



USDA Commodity Prices













Price Comparison

- **STSD: \$2.00 \$2.75**
- **Derry: \$2.25 \$4.00**
- Middletown: \$1.75 \$1.90

Additional Revenue

- **Increase:** \$100,000
- **Fed. Subsidy: \$9,000**
- **Ala Carte: \$15,000**





